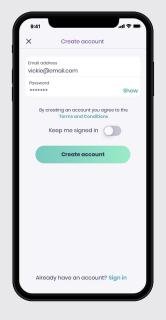
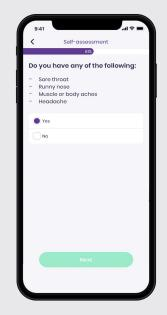


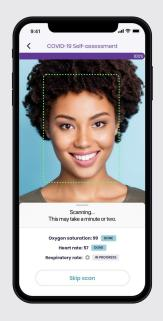
Carebook MY VITALS COVID-19

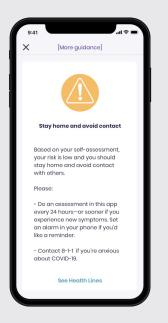
FOUR EASY STEPS TO GET GUIDANCE

Check your vitals and symptoms to get immediate COVID-19 guidance









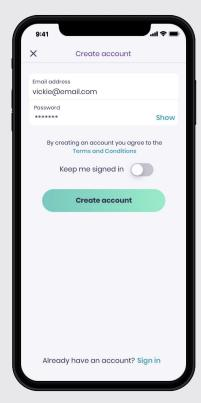
STEP 1
ACCOUNT CREATION
& ONBOARDING

STEP 2
ASSESSMENT


STEP 3
VITALS SCAN

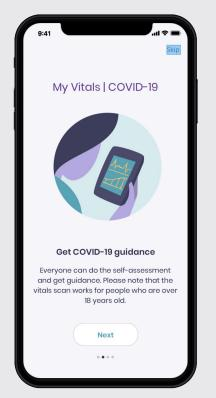
STEP 4
GUIDANCE

STEP 1: ACCOUNT CREATION & ONBOARDING









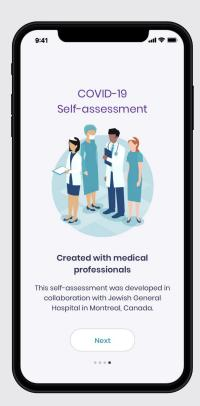
ACCOUNT CREATION

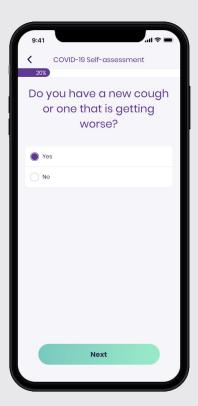
PRIVACY OVERVIEW

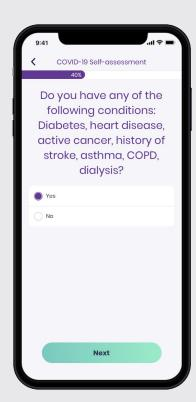
VITALS OVERVIEW

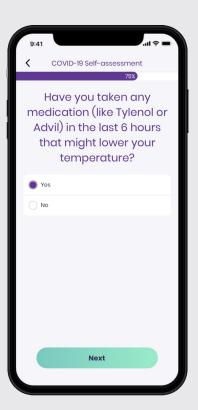
GUIDANCE OVERVIEW

STEP 2: SELF ASSESSMENT




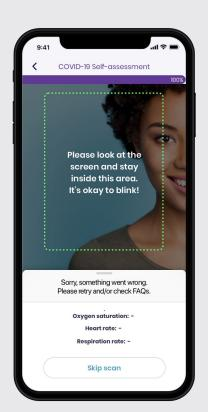




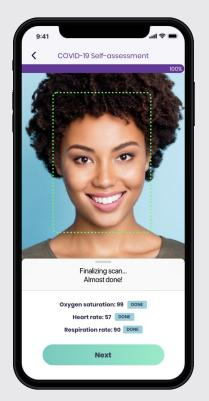


STEP 3: VITAL SCAN









SCAN INSTRUCTIONS SC

SCAN START

SCAN PROCESSING

SCAN COMPLETE

VITALS

Specific vital signs may be impacted when there is an infection in the lungs, which can be caused by COVID-19, flu, or another illness.



OXYGEN SATURATION

can decrease



HEART RATE

can increase



RESPIRATORY RATE

can increase

VITAL SCAN (HOW IT WORKS)

The scan is done using rPPG: remote photoplethysmography



STEP 4: GUIDANCE

